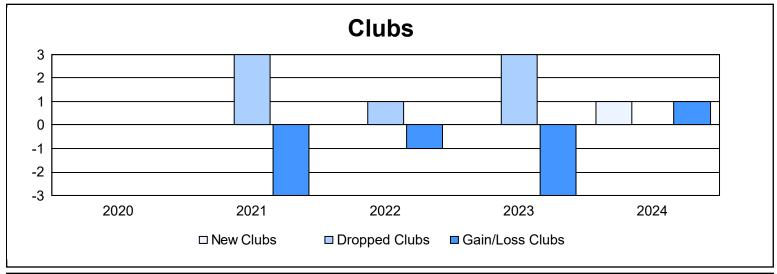
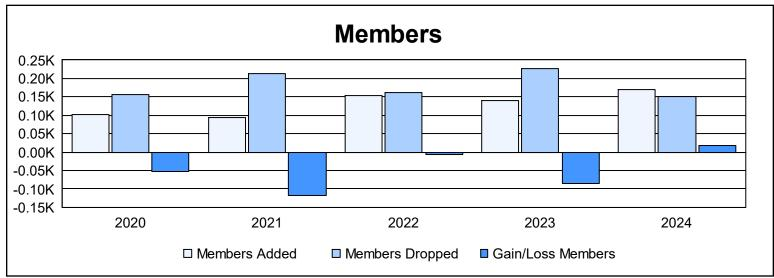
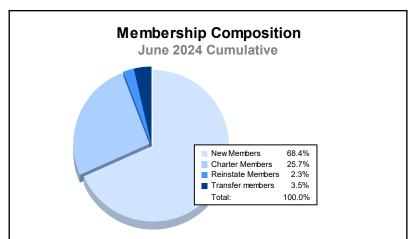
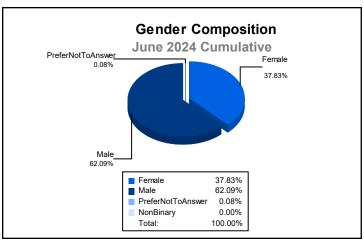
District 13 OH4 As of June 2024 Cumulative

Year	New Clubs	Dropped Clubs	Gain/ Loss Clubs	New Members	Charter Members	Reinstate Members	Transfer Members	Total Member Added	Total Members Dropped	Gain/ Loss Members
2019-2020	0	0	0	81	0	6	16	103	157	-54
2020-2021	0	3	-3	75	3	12	5	95	213	-118
2021-2022	0	1	-1	138	0	6	10	154	161	-7
2022-2023	0	3	-3	109	5	10	16	140	226	-86
2023-2024	1	0	1	117	44	4	6	171	152	19
Average	0	1	-1	104	10	8	11	133	182	-49









MBR0065 Page 2 of 2 8/14/2024 5:22:51PM